

Shore Pkwy

Neptune Ave

OFFICE SPACE FOR LEASE



3431 GUIDER AVE, BROOKLYN, NY 11235



PROPERTY DETAILS

LOCATION INFO

BETWEEN E 11TH ST AND E 12 TH ST

NEIGHBORHOOD

BRIGHTON BEACH

BLOCK & LOT

08810-0096

ZONING

R6

SIZE

SECOND FL - 2,000 SF

ASKING RENT

\$38 P/SF

COMMENTS

- ELEVATOR BUILDING
- BUILT OUT MEDICAL OFFICE: WAITING/RECEPTION AREA, PRIVATE OFFICES, AND STORAGE
- SIGNAGE OPPORTUNITY
- GREAT EXPOSURE
- ALL MEDICAL AND PROFESSIONAL USES CONSIDERED

3431 GUIDER AVE, BROOKLYN, NY 11235

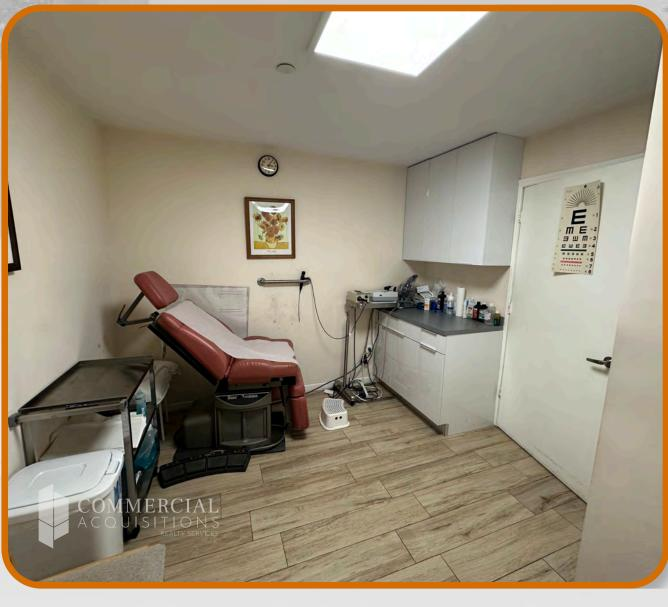





PROPERTY PHOTOS












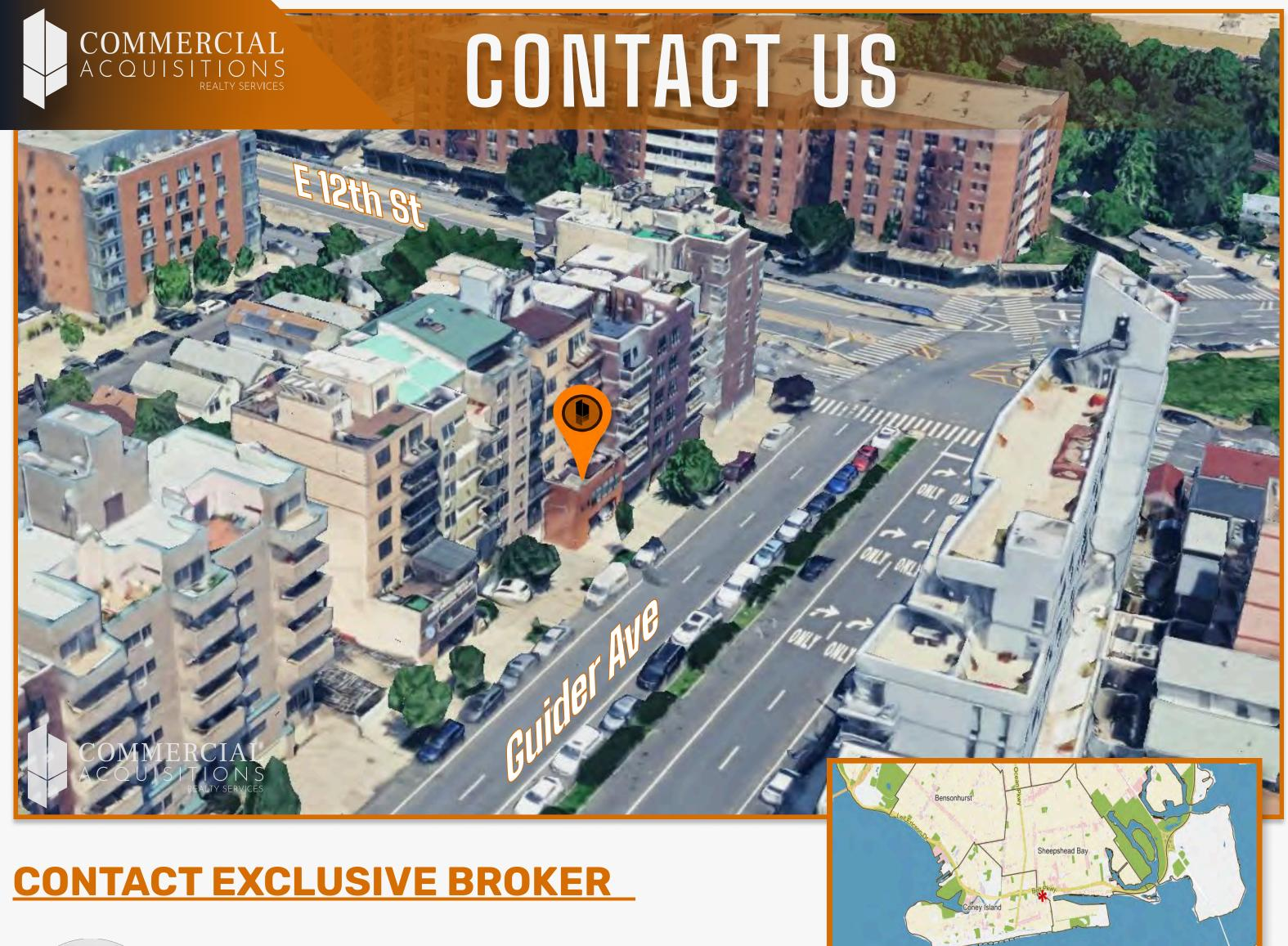
PROPERTY PHOTOS













RICHARD ZAGRANICHNY
CELL: 917.717.2832
RICHARD@COMMERCIALACQ.COM

FOR MORE INFORMATION ON THIS PROPERTY PLEASE CALL OUR OFFICE: 718.517.8700

© 2500 CONEY ISLAND AVENUE, 2ND FLOOR, BROOKLYN, NY 11223 % 718.954.1363 ⋒ DENIS@COMMERCIALACQ.COM € COMMERCIALACQ.COM

COMMERCIAL ACQUISITIONS INC. HAS MADE EVERY EFFORT TO OBTAIN THE INFORMATION REGARDING THESE LISTINGS FROM SOURCES DEEMED RELIABLE. HOWEVER, WE CANNOT WARRANT THE COMPLETE ACCURACY THEREOF SUBJECT TO ERRORS, OMISSIONS, CHANGE OF PRICE, RENTAL OR OTHER CONDITIONS, PRIOR SALE, LEASE OR FINANCING, OR WITHDRAWAL WITHOUT NOTICE. WE RECOMMEND TO THE BUYER THAT ANY INFORMATION, WHICH IS OF SPECIAL INTEREST, SHOULD BE OBTAINED THROUGH INDEPENDENT VERIFICATION. ALL MEASUREMENTS MAY BE APPROXIMATE.